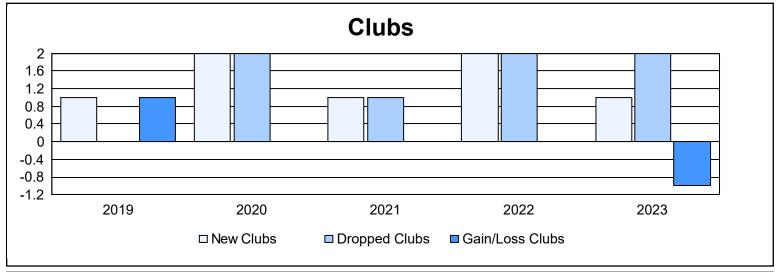
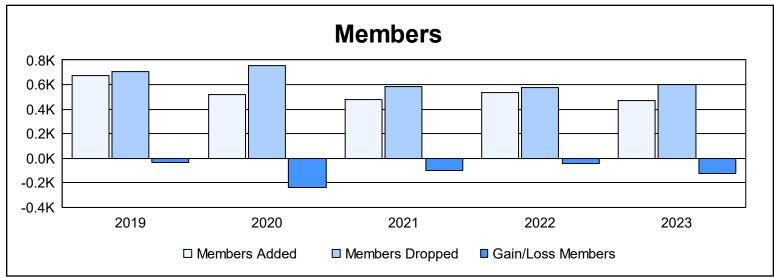
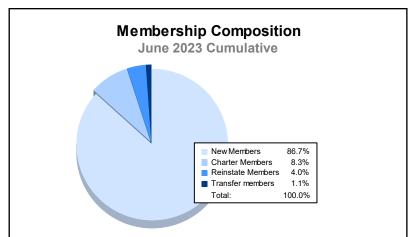
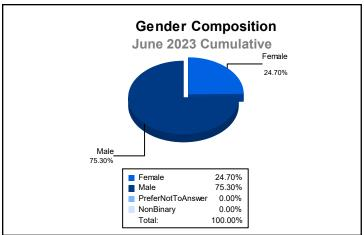
District 356 E As of June 2023 Cumulative

Year	New Clubs	Dropped Clubs	Gain/ Loss Clubs	New Members	Charter Members	Reinstate Members	Transfer Members	Total Member Added	Total Members Dropped	Gain/ Loss Members
2018-2019	1	0	1	624	36	15	1	676	708	-32
2019-2020	2	2	0	440	59	18	0	517	752	-235
2020-2021	1	1	0	445	26	11	0	482	583	-101
2021-2022	2	2	0	441	67	23	1	532	576	-44
2022-2023	1	2	-1	409	39	19	5	472	600	-128
Average	1	1	0	472	45	17	1	536	644	-108









MBR0065 Page 2 of 2 9/8/2023 4:13:49PM